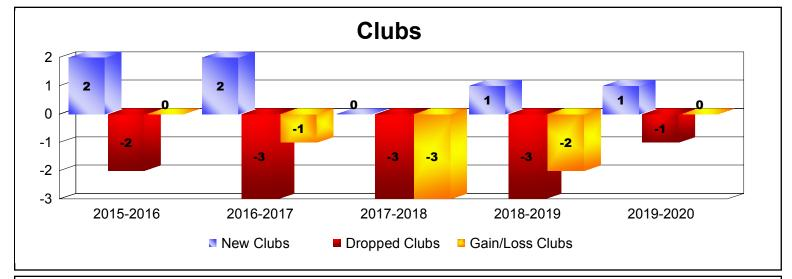
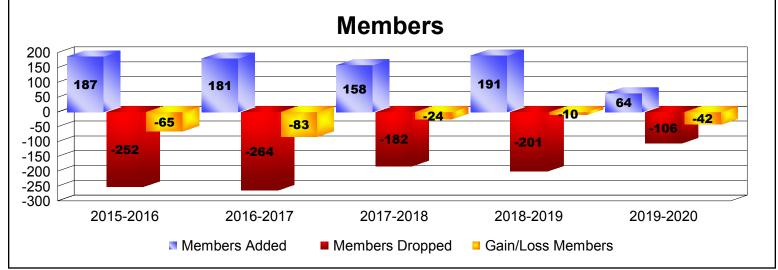
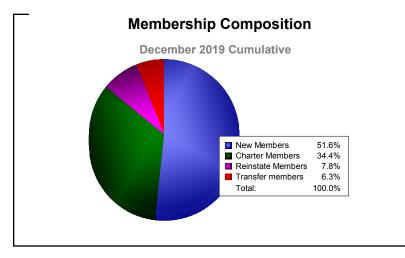
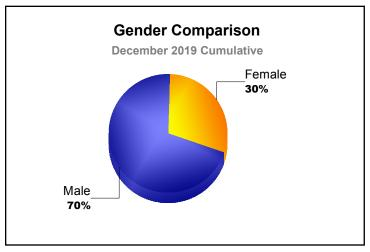
District 103CC As of December 2019 Cumulative

Year	New Clubs	Dropped Clubs	Gain/ Loss Clubs	New Members	Charter Members	Reinstate Members	Transfer Members	Total Member Added	Total Members Dropped	Gain/ Loss Members
2015-2016	2	-2	0	105	42	8	32	187	-252	-65
2016-2017	2	-3	-1	107	43	14	17	181	-264	-83
2017-2018	0	-3	-3	135	0	4	19	158	-182	-24
2018-2019	1	-3	-2	123	23	7	38	191	-201	-10
2019-2020	1	-1	0	33	22	5	4	64	-106	-42
Average	1	-2	-1	101	26	8	22	156	-201	-45









MBR0065 Page 1 of 1 1/6/2020 4:32:17AM